Managed Portfolio Service Cautious – Passive



December 2023

Portfolio Strategy

Our Cautious Risk profile is managed on an outcome basis with an expected long term (10 years plus) average annual rate of return of 4.7%pa, net of all charges. The return target is re-assessed at the start of each year using the portfolio optimisation process. Our long-term equity allocation for this risk profile is 25.0% with a min to max range of 15.0% to 35.0% incorporating targeted long-term risk bands.

Key Information

Inception Date: 01.01.19
No. of holdings: 20
Portfolio Yield: 2.64%

Portfolio Comparison

IA Mixed 0-35%

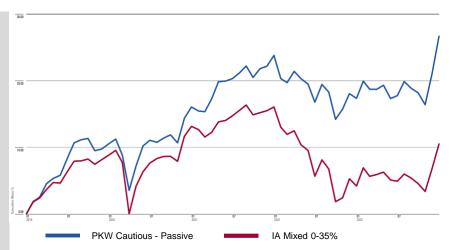
Charges

Annual Management 0.45%
*Underlying Funds (MIFIDII) 0.37%
Total Ongoing Charge 0.82%

Other Charges

Platform fees for custody, dealing and administration services vary across providers.

A professional adviser fee may be added subject to agreement between client and adviser.



Returns shown are net of underlying fund charges but gross of PK Wealth management charges, platform and any Financial Planner charges. Deduction of these charges will reduce the returns shown.

Cumulative total returns are based on a notional portfolio in Morningstar Direct and are provided for illustrative purposes only. Performance of individual client portfolios will differ from the returns shown here.

*MiFID II charges are based on a weighted average of underlying fund OCF plus transactional/incidental costs. This charge will vary according to the specific assets held within the portfolio.

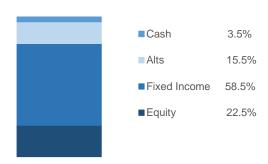
Performance

Cumulative Performance	1 Month	3 Month	YTD	1 Year	3 Year	Inception
PK Wealth Cautious - Passive	4.71%	7.18%	7.95%	7.95%	9.15%	26.66%
IA Mixed 0-35%	3.51%	5.68%	6.14%	6.14%	-2.39%	10.49%

Calendar Year	2019	2020	2021	2022	2023
PK Wealth Cautious - Passive	10.50%	5.01%	6.67%	-5.20%	7.95%
IA Mixed 0-35%	8.80%	3.98%	2.57%	-10.22%	6.14%

Volatility	1 Year	3 Year
PK Wealth Cautious - Passive	7.24%	6.03%
IA Mixed 0-35%	5.48%	6.16%

Current Asset Allocation

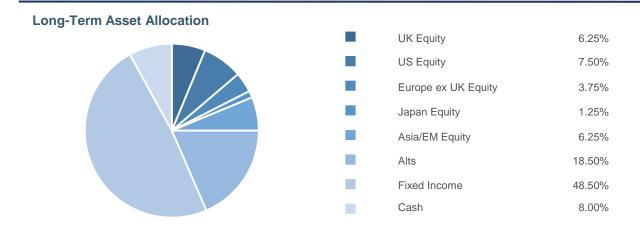


Top Ten Holdings

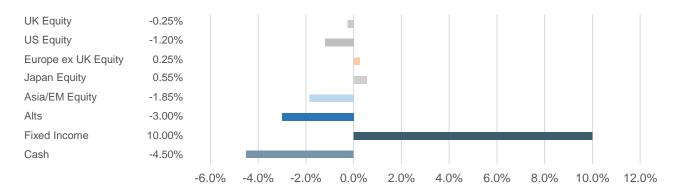
iShares £ Corporate Bond ETF	12.9%
iShares £ Corp Bond 0-5yr ETF	9.0%
SPDR BBG Corp Bond 0-5yr ETF	8.0%
Vanguard UK Gilt ETF	7.5%
iShares UK Gilt ETF	7.4%
Vanguard UK Long Dur Gilt Fund	6.0%
INPP Infrastructure Plc	5.5%
iShares core Emerging Markets ETF	4.4%
Aubrey Citadel	3.9%
iShares \$ Treasury Bond 1-3yr ETF	3.9%

Managed Portfolio Service Cautious - Passive





Current Asset Allocation vs Long-Term



Investment Team



Michael Usher Head of PK Wealth



James Regan Senior Investment Manager



Helene Jelman Senior Investment Manager

Additional Information

There can be no assurance that any portfolio will achieve its long-term target-return. The composition of the portfolio may vary due to the availability of investments across different platforms. The current asset allocation shown reflects the most recent portfolio re-balance carried out. Investment values may increase or decrease as a result of currency fluctuations.

The portfolio yield is indicative only. Performance of the model is not intended to track the rise and fall of any specific index. The mandate is typically suitable for retail clients able to bear losses on their capital in order to achieve future capital growth.

Contact Information

Tel - 020 8334 9953 Email - welcome@pkgroup.co.uk

Portfolios available on











Past performance is not a reliable indicator of future returns. The value of investments and the income derived from them can go down as well as up and you may not get back the amount invested. PK Wealth is responsible for managing the model portfolios and the professional adviser is responsible for advising the client on portfolio selection and for assessing the suitability of the selected portfolio for each client on an ongoing basis. Each strategy rebalance will simultaneously impact all clients linked to that risk portfolio.

The information in this document does not constitute advice or a recommendation and is for the information of the recipient only.